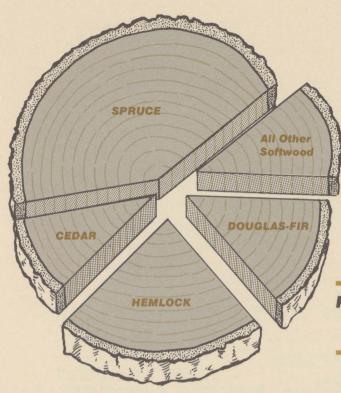
Information Forestry

A newsletter from the Pacific Forest Research Centre Canadian Forestry Service Environment Canada




Trends In B.C. Forestry

This edition represents the second issue of "Forestry Statistics of British Columbia". Because of the interest in this type of information, we have reproduced statistics that emphasize timber depletion and forest regeneration. Both of these items have been the focus of government concern.

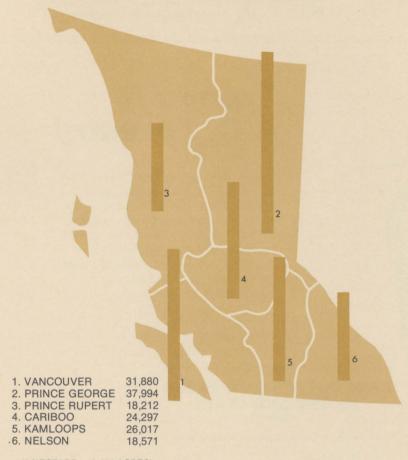
PRODUCTION OF LUMBER BY SPECIES - 1976

('000 m³

DOUGLAS-FIR	3,322
HEMLOCK	
RED CEDAR	2,436
SPRUCE	10,572
ALL OTHER	
SOFTWOODS	2,853
ALL HARDWOODS	3



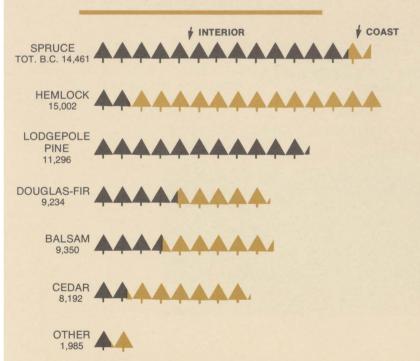
HECTARES LOGGED - 1976



(1 HECTARE = 2.471 ACRES)

SPECIES HARVESTED-1976

('000 m³)




ECONOMIC IMPORTANCE OF B.C. FOREST INDUSTRY 1976

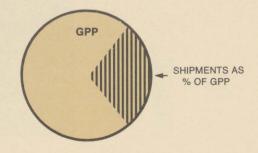
GROSS NATIONAL PRODUCT— CANADA—\$190 BILLION



GROSS PROVINCIAL PRODUCT—B.C. 11.2% OF GNP

VALUE OF FOREST INDUSTRY SHIPMENTS - B.C. \$6.1 BILLION





186

-ACCUMULATIVE TOT. 1971 + -

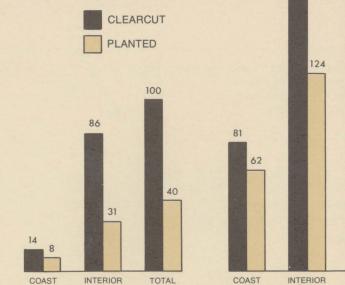
460



HECTARES CLEARCUT AND PLANTED ON PUBLIC SUSTAINED YIELD UNITS

('000)

- 1976 -



% CUTOVER PLANTED 1971 +

Let's Go Metric

1 hectare = 2.471 acres

1 cubic metre = 35.3147 cubic feet

1 cubic metre = 423.776 board feet

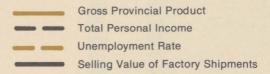
1 cubic metre = 0.353 cunits

1 kilometre = 0.621 miles

1 kilogram = 2.2046 pounds

SOME BRITISH COLUMBIA ECONOMIC INDICATORS

The growth of the economy is based, to a large extent, on the use of wood products.



Personal income, employment and the value of shipments are major factors that reflect the economic health of the forest industry.

